



Data sheet

Servo-operated 2/2-way solenoid valves for steam Type EV225B



EV225B is a servo-operated 2/2-way solenoid valve for use in steam applications.

The design is based on a PTFE diaphragm concept, ensuring highly reliable function when used in connection with contaminated steam.

Each valve body is made of dezincification resistant brass and the valve seats are made of stainless steel.

This ensures a long life even in when used with highly aggressive steam.

Features and versions

- Specifically designed for steam applications, 160 °C or 185 °C
- Flow range: $0.9 6.0 \text{ m}^3/\text{h}$
- Differential pressure: 0.2 10 bar
- Media temperature from 0 185 °C
- Ambient temperature: up to 40 °C
- Coil enclosure: up to IP65
- Thread connections: from G 1/4 to G 1
- DN 6 25

- DZR brass NC (normally closed)
- EV225B used with BQ coil: AC voltage up to 185 °C
- EV225B used with BN coil: DC voltage up to 160 °C
- EV225B used with BB coil: AC voltage up to 160 °C DC voltage up to 140 °C
- Connection: ISO 228/1

Approvals

All valves are UL/UR approved: c us



DZR brass valve body, NC



Connec-		Orifice	K _v -	Differential pressure min. to max. [bar] ³⁾			temp	edia erature max. [°C]		
tion ISO228/1	Seal material	size [mm]	value [m³/h]	Coil type BQ AC	Coil type BN DC	Coil type BB AC	Coil type BB DC	AC coil	DC coil	Code number
G 1/4		6	0.9							032U3802
G 3/8		10	2.2							032U3803
G 1/2	PFTF	10	2.2	0.2 – 10	0.2 – 5	0.2 – 5	0.2 – 3.6	0 – 185	0 – 160	032U3804
G 1/2	PFIE	15	3.0						0 - 160	032U3805
G 3/4		20	5.0							032U3806
G 1		25	6.0							032U3807

DZR brass valve body, NC and BQ clip-on coil



				Differential pressure min. to max. [bar]	Media	valve	body with coil and	Code number, I power connector
Connection	Seal material	Orifice size [mm]	K _V - value [m³/h]	Coil type BQ AC	tempera- ture min. to max. [°C]	Coil type BQ024CS 24V 60 Hz 24V 50 Hz	Coil type BQ120BS 110-120V 60 Hz	Coil type BQ024 CS 208-240V 60 Hz 230V 50 Hz
G 1/2		10	2.2			032U380416	032U380420	032U380431
G 1/2	DETE	15	3.0	0.2 10	0 105	032U380516	032U380520	032U380531
G 3/4	PFTE	20	5.0	0.2 – 10	0 – 185	032U380616	032U380620	032U380631
G 1		25	6.0			032U380716	032U380720	032U380731

DZR brass valve body, NC and BN clip-on coil



Connection ISO228/1	Seal material	Orifice size [mm]	K _v - value [m³/h]	Coil voltage [V DC]	Differential pressure min. to max. [bar]	Media temperature min. to max. [°C]	Code number
G 1/2		10	2.2				032U380402
G 1/2	DETE	15	3.0	24	0.2 – 5	0 160	032U380502
G 3/4	PFTE	20	5.0			0 – 160	032U380602
G 1		25	6.0				032U380702

© Danfoss | DCS (rja) | 2016.08 IC.PD.300.E4.02 | 2



Data sheet | Servo-operated 2/2-way solenoid valves for steam, Type EV225B

Technical data, NC

Main type	EV225B 6-25
Time to open [ms] 1)	Max. 0.2 s
Time to close [ms] 1)	Max. 0.2 s

¹⁾ The times are indicative. The exact times will depend on the pressure conditions.

Installation	Vertical solenoid system is re	Vertical solenoid system is recommended					
Max. working pressure (MWP)	10 bar						
Max. test pressure	25 bar (UL 429: 24.1 bar)						
Ambient temperature	Max. 40 °C at a medium temperature of 185 °C						
Viscosity	Max. 50 cSt	Max. 50 cSt					
	Valve body	Dezincification resistant bras	S				
	Armature / armature stop	Stainless steel	W. no. 1.4105 / AISI 430FR				
	Spring	Stainless steel	W. no. 1.4306 / AISI 304L				
Materials	Armature tube	Stainless steel	W. no. 1.4310 / AISI 301				
iviateriais	Diaphragm	PFTE					
	Valve plate	PFTE					
	Valve seat	Stainless steel					
	External gaskets	O-ring: AFLAS					

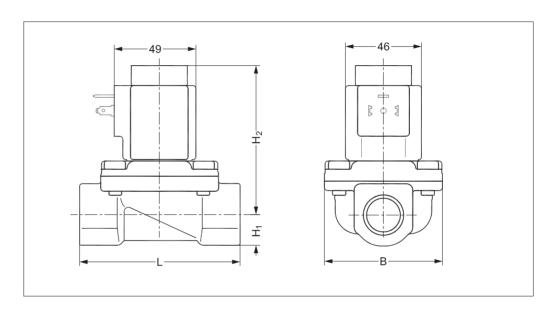
© Danfoss | DCS (rja) | 2016.08 IC.PD.300.E4.02 | 3



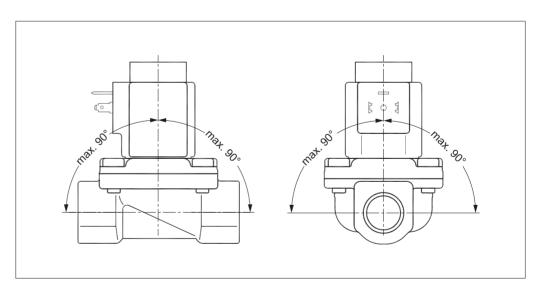
Dimensions and weight

Туре	L [mm]	B [mm]	H [mm]	H ₁ [mm]	H₂ [mm]	Weight gross valve body with coil BQ, BB [kg]	Weight gross valve body with coil BN [kg]
EV225B 6 BD	62	46	98	13	85	0.75	1.03
EV225B 10 BD	62	46	98	13	85	0.72	1.00
EV225B 15 BD	81	56	102	15	87	0.86	1.14
EV225B 20 BD	98	72	110	18	92	1.4	1.68
EV225B 25 BD	106	72	117	21	96	1.7	1.98

Dimensions



Mounting angle



© Danfoss | DCS (rja) | 2016.08



Coil type BQ AC Steam coil to 185 °C



		Supply			Power co	nsumption		
Туре	Tambient [°C]	voltage [V]	Voltage variation	Frequency [Hz]	[W]	[VA]	Approval	Code no.
DO034CC	40740	24	-15%, +10%	50	10	17	c FL °us	01054517
BQ024CS	-40T40	24	-15%, +10%	60	9.0	16	c 744 us	018F4517
BQ120BS	-40T40	110/120	-15%, +6%	60	13.5	19	c FL °us	018F4519
0024066	40740	230	-15%, +6%	50	10	17		04054544
BQ240CS	-40T40	208/240	-6%, +6%	60	9.5	16	c FL us	018F4511

Coil type BN DC Steam coils to 160 °C



	Tambient	Supply	Voltage	Frequency	Power consumption			
Туре	[°C]	voltage [V]	variation	[Hz]	[W]	[VA]	Approval	Code no.
BN024DS	-40T50	24	±10%	DC	20	-	c FL °us	018F6968

Coil type BB AC Steam coils to 160 °C



	Tambiant	Committee	Valtana	F	Power co	nsumption	
Туре	Tambient [°C]	Supply voltage [V]	Voltage variation	Frequency [Hz]	[W]	[VA]	Code no.
BB024AS	-40T80	24	-15%, +10%	50	11	19	018F7358
BB115AS	-40T50	115	-15%, +10%	50	11	19	018F7361
BB230AS	-40T80	220/230	-15%, +10%	50	11	19	018F7351
BB240AS	-40T80	240	-15%, +10%	50	11	19	018F7352
DD 440.CC	-40T80	400	-15%, +6%	50	14	24	04057353
BB440CS		440	-15%, +6%	60	15	24	018F7353
BB024BS	-40T80	24	-15%, +10%	60	14	23	018F7365
BB110CS	40750	110	±10%	50	15	28	01057360
BRIIOC2	-40T50	110	±10%	60	13	22	018F7360
DD220CC	40750	220/230	±10%	60	13	24	01057262
BB230CS	-40T50	220/230	±10%	50	16	31	018F7363

Type BB DC Steam coils to 140 °C

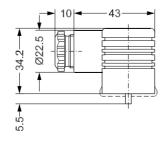
BB012DS	-40T50	12	±10%	DC	13	-	018F7396
BB024DS	-40T50	24	±10%	DC	16	-	018F7397

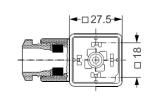
Technical data	Type BQ, BN, BB
Insulation of coil windings	Class H according to IEC 85
Connection	GDM 2011 (grey) Cable plug according to DIN 43650-A PG11
Coil enclosure, IEC 529	IP65
Ambient temperature	Max. 40°C
Duty rating	Continuous

Accessories: Cable plug

Туре	Code number
GDM 2011 (grey), cable plug according to DIN 43650-A PG11	042N0156









Spare parts kit for EV225B 6 – EV225B 25



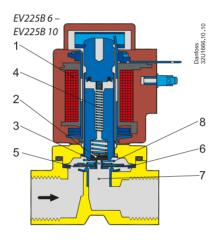
Туре	Code number
EV225B 6-10	032U3171
EV225B 15	032U3172
EV225B 20-25	032U3173

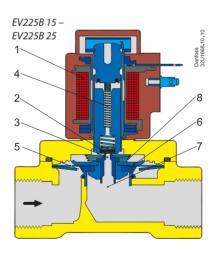
The spare parts kit comprises:

An armature with valve plate and spring Closing spring Diaphragm O-ring



Function NC





Coil voltage disconnected (closed):

When the voltage is disconnected, the valve plate (2) is pressed down against the pilot orifice (3) by the armature spring (4). The pressure across the diaphragm (6) is built up via the equalizing orifice (5). The diaphragm/piston closes the main orifice (7) as soon as the pressure across the diaphragm/piston is equivalent to the inlet pressure. The valve will be closed for as long as the voltage to the coil is disconnected.

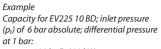
Coil voltage connected (open):

When voltage is applied to the coil (1), the pilot orifice (3) is opened. As the pilot orifice is larger than the equalizing orifice (5), the pressure across the diaphragm (6) drops and therefore it is lifted clear of the main orifice (7). The valve is now open for unimpeded flow and will be open for as long as the minimum differential pressure across the valve is maintained, and for as long as there is voltage to the coil.

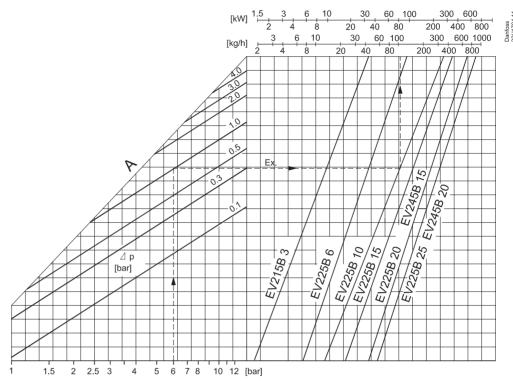
- 1. Coil
- 2. Valve plate
- 3. Pilot orifice
- 4. Armature spring5. Equalizing orifice
- 6. Diaphragm
- 7. Main orifice
- 8. Closing spring



Steam capacity diagrams







Danfoss can accept no responsibility for possible errors in catalogues, brochures and other printed material. Danfoss reserves the right to alter its products without notice. This also applies to products already on order provided that such alterations can be made without subsequential changes being necessary in specifications already agreed.

All trademarks in this material are property of the respective companies. Danfoss and the Danfoss logotype are trademarks of Danfoss A/S. All rights reserved.